

DRYING SOLUTIONS

FOR WATER DAMAGE RESTORATION, CONSTRUCTION DRYING AND INDUSTRY



About the Dantherm Group

Originally founded in 1954, the Dantherm Group is a European leader in portable and installed climate control solutions for a wide range of industries and uses. Based on the work of more than 500 passionate climate control experts and more than three million installations, our competence centres around Europe design and build exceptional heating, cooling, dehumidification and ventilation units that form the backbone of these climate solutions. In everything they do, they remain focused on creating healthy and comfortable climate surroundings in a sustainable, energy-efficient and cost-effective way.












Five competence centres in Denmark, Germany, Italy, Spain and UK.













Aerial

Our drying competence centre near Hamburg, Germany, has more than 30 years of experience in developing innovative and user-friendly dehumidifiers and drying solutions that are renowned for their sturdiness, flexibility and hassle-free operation. It is where the Aerial brand is based.



CONTENT

Based on the extensive know-how of our climate solution experts across the Group, we have developed an industry-leading range of products and solutions all characterised by reliability, sustainability, efficiency and ease of use.

Being able to source everything from just one supplier will help streamline your purchasing supply lines and reduce your costs for internal handling. To that end, you'll also find our local presence with an extensive network of professional dealers across Europe helpful. It means support in your time zone and language – from people who understand your local market requirements.

Enjoy the read!

Our solutions rest on these four pillars:

Reliability has always been at the heart of everything we do. So we still use longlasting, solid components that have been through extensive testing.

Sustainability is an integral part of how we work. We aim to create solutions that are at least as good for the environment as any comparable solution.

Efficiency is about delivering impressive performance while generating savings in the form of reduced energy costs.

Usability is key to any solution. Our experts do many usability tests to make sure ours are easy to install and hassle-free to operate.





P8

AERCUBE® SYSTEM

P30



AIR CIRCULATORS AND AIR PURIFIERS

P42



ACCESSORIES

P46

DRYING SOLUTIONS FOR:

WATER DAMAGE RESTORATION

QUICK G	UIDE	VP 3 SIDE CHANNEL BLOWERS	VP 6 TURBINE	VT 2 WATER SEPARATOR	HF 2 HEPA FILTER, SD 2 SOUND SILENCER	AD 20, AD 40, AD 740 DEHUMIDIFIERS
ТҮРЕ						
	SUCTION	•	•	•	•	
	PRESSSURE	•	•	•	SD 2 ONLY	
	CONDENSATION					•
CASING						
	UV-RESISTANT PLASTIC	•	•	•	•	•
APPLICATIO	NS					
	WATER DAMAGE RESTORATION	•	•	•	•	•
	FLOOD DRYING	•	•	•	•	•
	BUILDING INDUSTRY & RESTORATION WORK	•	•	•	•	•
	DRYING OF WALL CAVITIES, CEILINGS & VOIDS	•	•	•	•	•
W. T.	DRYING OF INSULATED FLOORING CONSTRUCTIONS	•	•	•	•	•

DRYING SOLUTIONS FOR:

WATERWORKS, PRESERVATION, STORAGE & ARCHIVES, BASEMENTS & CELLARS

			America de la constante de la		Allarak		
QUICK	GUIDE	AD 20, AD 40, AD 740	AD 7 SERIES	AD 5/6 SERIES	AD 110	WT SERIES	ASE SERIES
ТҮРЕ							
	CONDENSATION	•	•	•	•	•	
	ADSORPTION						•
CASING	UV-RESISTANT PLASTIC	•	•		•	•	
	STEEL PLATE COATED WITH STAINLESS STEEL OPTICS			•			
	STAINLESS STEEL				•		•
APPLICATION	ONS						
	WATERWORKS & SEWAGE TREATMENT	•	•	•	•	•	•
	BUILDING INDUSTRY & RESTORATION WORK	•	•	•	•	•	•
	PRESERVATION, STORAGE & ARCHIVES	•	•	•	•	•	•
	WATER DAMAGE RESTORATION & FLOOD DRYING	•	•	•			•
A CONTRACTOR OF THE PARTY OF TH	BASEMENTS & CELLARS	•	•	•	•	•	•





DRYING TECHNOLOGY

Innovative efficiency technologies and concepts for comfortable operation, maximum energy efficiency and optimal dehumidification.



The eDRY® electronic system controls the AERIAL dehumidifiers precisely and responsively, avoiding unnecessary operating times and saving energy.



Intelligent PCB control module with the highest sensors accuracy

- Multilingual display
- Precise temperature and humidity measurement
- Adjustment of the desired humidity with an accuracy of 1%
- System settings not lost in the event of a power failure on site

Easy-to-use electronic eDRY

- On/Off switch
- Desired humidity setting (is retained even after power disconnection)
- Continuous operation/night mode
- Display: Operation time hours/existing/selected humidity
- Neon: Tank full
- Automatic restart after power failure



BlueDry® technology improves energy efficiency and performance of condensation dehumidifiers at low humidities and temperatures. The heat exchanger is coated with a high-performance multifunctional layer (sol-gel coating) using nanotechnology.

This technology benefits from two main effects:

- FASY Clean effect
- Hydrophobicity (lotus effect)

Both effects significantly improve the energy performance of the heat exchanger. All AERIAL condensation dehumidifiers are equipped with BlueDry® technology.

More features



AERCUBE® products and AERIAL dehumidifiers in rotomoulded housing are available with your logo and in your colour.

Minimum order quantity: 15 pieces



Energy consumption is displayed via the calibrated, non-resettable, MIDcompliant energy meter.



F-gas Directive (2020) compliant, reducing the use of HFCs to mitigate the effects of global warming.



AD 20



AD 20

The AD 20 is so light and compact that it can be carried comfortably. It has several handles, an integrated condensate pump with overflow protection and numerous other features. These units are produced to a high class finish and are used in building and water damage drying as well as in for industrial and commercial applications, in water management and for protecting and preserving the value of assets.



- Lightweight and compact
- Automatic condensate pump
- Can be combined with all products from the AERCUBE® series
- Fix points for AERCUBE® lashing system
- 2 speed energy efficient EC fan
- Night-mode
- Built-in hygrostat
- Fused additional socket (Max 6A)
- Extremely robust, shock-resistant and UV-resistant plastic housing
- Cable retention with magnet holder for plug
- 5 year warranty on rotomoulded housing





- Condensation principle (heat-pump technology with energy recovery)
- Suitable for heated rooms up to 200m³ and unheated rooms up to 150m³

Optional accessories





Lashing strap 6009-0048



DEHUMIDIFIERS AD 20















Specifications	Units	AD 20
Capacity (30°C/80% RH)/Power consumption	l/24h/W	18/320
Capacity (27°C/60% RH)/Power consumption	l/24h/W	11/310
Capacity (20°C/60% RH)/Power consumption	l/24h/W	9/260
Capacity (10°C/70% RH)/Power consumption	l/24h/W	5/215
Air flow (speed I/II)	m³/h	200/270
Operating temperature range	°C	5-34
Operating humidity range	% RH	35-99
Max. power consumption	W	520
Power supply	V/Hz	230/1ph/50
Sound level	dB(A)	50
Condensate drain	mm	9 x 1.5
Refrigerant		R1234yf
Power cord	m	4.5 with plug
Protection class		IPX1
Product size $(h \times w \times d)$	mm	420 × 320 × 500
Weight	kg	16.4

*tested in warehouse area



AD 40



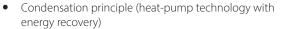
Light and compact that the AD 40 can be easily carried just like a suitcase. The AD 40 dehumidifier comes with a handle that folds up and lashing straps can be attached to the sides. The water-collection tank is located inside the dehumidifier. A float measures water levels in the water-collection tank and will switch off the dehumidifier when the tank is full. The unit starts up automatically when the bucket is reinserted and after a power cut.



- Easy to open, clean and maintain
- Ergonomically friendly manual handling features
- Can be combined with all products from the AERCUBE® series
- Fix points for AERCUBE® lashing system
- Hermetically sealed rotary compressor
- 2 speed energy efficient EC fan
- Maintenance-friendly refrigerant circuit with service connector
- Condenser and evaporator made of copper tubes with aluminium fins
- On-demand hot gas defrost system
- Extremely robust, shock-resistant and UV-resistant plastic housing
- 5 year warranty on rotomoulded housing







 Suitable for heated rooms up to 450m³ and unheated rooms up to 300m³

Optional accessories





Pump kit 0006-0040-030



Lashing strap 6009-0048



DEHUMIDIFIERS AD 40











Specifications	Units	AD 40
Capacity (30°C/80% RH)/Power consumption	l/24h/W	33.5/615
Capacity (20°C/60% RH)/Power consumption	l/24h/W	16/470
Capacity (15°C/60% RH)/Power consumption	l/24h/W	13/410
Air flow (speed I/II)	m³/h	300/400
Operating temperature range	°C	5-34
Operating humidity range	% RH	35-99
Max. power consumption	W	800
Power supply	V/Hz	230/1ph/50
Sound level	dB(A)	53
Condensate tank	I	6.8
Condensate drain	mm	15 x 2
Refrigerant		R454C
Power cord	m	4.5 with plug
Protection class		IPX4
Product size $(h \times w \times d)$	mm	580 x 390 x 450
Weight	kg	25

*tested in warehouse area



AD 740



AD 740

These high-quality processed units are used for drying structures and water damage as well as in industrial, trade, protection of investment and water-management applications. They may be used for multiple dehumidification functions. The robust, rotation-moulded plastic housing in AERCUBE® design is absolutely shockand breakage-proof and can boast a high-quality appearance.







- Easy to open, clean and maintain
- Ergonomically friendly manual handling features
- Can be combined with all products from the AERCUBE® series
- Fix points for AERCUBE® lashing system
- Storage is made easy with a folding handle and recessed wheels
- Hermetically sealed rotary compressor
- 2 speed energy efficient EC fan
- Maintenance-friendly refrigerant circuit with service connector
- Condenser and evaporator made of copper tubes with aluminium fins
- On-demand hot gas defrost system
- Extremely robust, shock-resistant and UV-resistant plastic housing
- 5 year warranty on rotomoulded housing
- Condensation principle (heat-pump technology with energy recovery)
- Suitable for heated rooms up to 500m³ and unheated rooms up to 350m³

Optional accessories



Drain hose 15 x 2mm **5501-0006**



Spare filter 5107-0063



Pump kit 0006-0740-030



Lashing strap 6009-0048



DEHUMIDIFIERS AD 740













Specifications	Units	AD 740
Capacity (30°C/80% RH)/Power consumption	l/24h/W	34/625
Capacity (20°C/60% RH)/Power consumption	l/24h/W	18/480
Capacity (15°C/60% RH)/Power consumption	l/24h/W	14/415
Air flow (speed I/II)	m³/h	450/550
Operating temperature range	°C	5-34
Operating humidity range	% RH	35-99
Max. power consumption	W	800
Power supply	V/Hz	230/1ph/50
Sound level	dB(A)	51
Condensate Tank	I	6.8
Condensate drain	mm	15 x 2
Refrigerant		R454C
Power cord	m	4.5 with plug
Protection class		IPX4
Product size (h x w x d)	mm	690 x 390 x 470
Weight	kg	32



AD 750-780



AD 780-P

AD 750

These high-quality processed units are used for drying structures and water damage as well as in industrial, trade, protection of investment and water-management applications. They may be used for multiple dehumidification functions. The robust, rotation-moulded plastic housing is absolutely shock- and breakage-proof and can boast a high-quality appearance and unique design.



- Case made of shock and impact-resistant plastic
- Optimum mobility by two plastic wheels (D = 200mm) and different handle options
- Hermetically sealed rotary compressor
- Energy efficient axial fan
- Maintenance-friendly refrigerant circuit with service connector
- Condenser and evaporator made of copper tubes with aluminium fins
- On-demand hot gas defrost system
- Version AD 750-P available with included condensate pump
- Automatic restart after power failure
- Included hygrostat for variable humidity control
- Operation hour and energy counter (MID approved)





- Condensation principle (heat-pump technology with energy recovery)
- AD 750/AD 750-P: Suitable for heated rooms up to 650m³ and unheated rooms up to 500m³
- AD 780-P: Suitable for heated rooms up to 900m³ and unheated rooms up to 700m³

Optional accessories



Drain hoseAD 750-P/AD780-P
12 × 2mm **5501-0005**AD 750
15 × 2mm **5501-0006**



Spare filterAD 750/AD 750-P **5107-0006**AD 780-P **5107-0007**

DEHUMIDIFIERS AD 750-780















Specifications	Units	AD 750	AD 750-P	AD 780-P
Capacity (30°C/80% RH)/Power consumption	l/24h/W	50/850	50/850	76/1130
Capacity (20°C/60% RH)/Power consumption	l/24h/W	23/610	23/610	35/865
Capacity (15°C/70% RH)/Power consumption	l/24h/W	17/537	17/537	27.5/715
Air flow	m³/h	710	710	760
Operating temperature range	°C	5-32	5-32	5-32
Operating humidity range	% RH	35-95	35-95	35-95
Max. power consumption	W	900	900	1250
Power supply	V/Hz	230/1ph/50	230/1ph/50	230/1ph/50
Sound level	dB(A)	53	53	60
Condensate tank	1	12	Built-in condensate pump	Built-in condensate pump
Condensate drain	mm	15 x 2	12 x 2	12 x 2
Refrigerant		R454C	R454C	R454C
Power cord	m	4.5 with plug	4.5 with plug	4.5 with plug
Protection class		IPX4	IPX4	IPX4
Product size (h x w x d)	mm	880 x 520 x 495	880 x 520 x 495	1000 x 640 x 580
Weight	kg	42	42	57



AD 520-540



Universal, reliable and energy-saving condensation air dehumidifiers. Flexible options for accessories allow for tailor-made applications even in harsh conditions such as drying of structures in offshore wind farms or very hot countries.

The AD 520 and AD 540 are light, compact, practical and portable units. They are equally popular for water damage restoration as for air dehumidification in commercial and private properties.



- Case made of galvanized sheet steel, coated in stainless steel finish
- Floor-standing unit with rubber feet to provide stability
- Units can be stacked safely
- Collapsible handle for ease of storage
- Hermetically sealed rotary compressor
- 2-speed energy-efficient EC-axial fan for quiet and effective drying
- Maintenance-friendly refrigerant circuit with service connector
- Condenser and evaporator made of copper tubes with aluminium fins
- On-demand hot gas defrost system





- Condensation principle (heat-pump technology with energy recovery)
- AD 520: Suitable for heated rooms up to 200m³ and unheated rooms up to 150m³
- AD 540: Suitable for heated rooms up to 450m³ and unheated rooms up to 300m³

Optional accessories





Spare filter AD 520 **5107-0047** AD 540 **5107-0044**



Pump kit 0006-0520-030



Wall bracketsAD 520 **5101-0955**AD 540 **5101-0954**



DEHUMIDIFIERS AD 520-540













Specifications	Units	AD 520	AD 540
Capacity (30°C/80% RH)/Power consumption	1/24h/W	19/315	34/680
Capacity (20°C/60% RH)/Power consumption	l/24h/W	8/230	17/500
Capacity (15°C/70% RH)/Power consumption	l/24h/W	8/215	19/415
Air flow (speed I/II)	m³/h	250/340	500/620
Operating temperature range	°C	5-34	5-34
Operating humidity range	% RH	35-95	35-95
Max. power consumption	W	315	530
Power supply	V/Hz	230/1ph/50	230/1ph/50
Sound level	dB(A)	46	51
Condensate tank	I	7.0	7.0
Condensate drain	mm	12 x 2	12 x 2
Power cord	m	4.5 with plug	4.5 with plug
Refrigerant		R1234yf	R454C
Product size ($h \times w \times d$)	mm	524 x 320 x 360	578 x 329 x 380
Weight	kg	17	24



AD 560-580



Universal, reliable and energy-saving condensation air dehumidifiers. Flexible options for accessories allow for tailor-made applications even in harsh conditions such as drying of structures in offshore wind farms or very hot countries.

Characterized by particularly energy-efficient technology, high user-friendliness and extremely robust housing, these units are ideal for drying of structures and water management facilities. They are the first choice for keeping warehouses, archives and investments dry and protected.



- Case made of galvanized sheet steel, coated in stainless steel finish
- Side handles for lifting
- Hermetically sealed rotary compressor
- 2-speed energy-efficient EC-axial fan for quiet and effective drying (AD 560)
- Maintenance-friendly refrigerant circuit with service connector
- Condenser and evaporator made of copper tubes with aluminium fins
- On-demand hot gas defrost system





- Condensation principle (heat-pump technology with energy recovery)
- AD 560: Suitable for heated rooms up to 680m³ and unheated rooms up to 500m³
- AD 580: Suitable for heated rooms up to 900m³ and unheated rooms up to 700m³

Optional accessories



Drain hose 12 x 2mm **5501-0005**



Spare filter AD 560 **5107-0000** AD 580 **5107-0033**



Pump kit AD 560 **0006-0560-030** AD 580 **0006-0580-030**



DEHUMIDIFIERS AD 560-580















Specifications	Units	AD 560	AD 580
Capacity (30°C/80% RH)/Power consumption	I/24h/W	52/800	76.5/1130
Capacity (20°C/60% RH)/Power consumption	I/24h/W	22/580	35/790
Capacity (15°C/70% RH)/Power consumption	I/24h/W	18/515	27.5/710
Air flow (speed I/II)	m³/h	425/700	750
Operating temperature range	°C	5-34	5-34
Operating humidity range	% RH	35-95	35-95
Max. power consumption	W	810	1130
Power supply	V/Hz	230/1ph/50	230/1ph/50
Sound level	dB(A)	53	65
Condensate tank	1	14.0	14.0
Condensate drain	mm	12 x 2	12 x 2
Power cord	kg	4.5 with plug	4.5 with plug
Refrigerant		R454C	R454C
Product size (h x w x d)	mm	720 x 400 x 450	790 x 450 x 450
Weight	kg	36	40



AD 660-680



Universal, reliable and energy-saving condensation air dehumidifiers. Flexible options for accessories allow for tailor-made applications even in harsh conditions such as drying of structures in offshore wind farms or very hot countries.

The AD 660 and AD 680 are both equipped with two large rolls and a surrounding frame to facilitate pushing and carrying. These units are equally popular with construction drying companies and construction machinery rental companies as for dehumidification in commercial and privately used properties.



- Case made of galvanized sheet steel, coated in stainless steel finish
- Excellent mobility due to stable transport frame and wheels
- Hermetically sealed rotary compressor
- 2-speed energy-efficient EC-axial fan for quiet and effective drying (AD 660)
- Maintenance-friendly refrigerant circuit with service connector
- Condenser and evaporator made of copper tubes with aluminium fins
- On-demand hot gas defrost system





- Condensation principle (heat-pump technology with energy recovery)
- AD 660: Suitable for heated rooms up to 680m³ and unheated rooms up to 500m³
- AD 680: Suitable for heated rooms up to 900m³ and unheated rooms up to 700m³

Optional accessories



Drain hose 12 x 2mm **5501-0005**



Spare filter AD 660 **5107-0000** AD 680 **5107-0033**



Pump kit AD 660 **0006-0560-030** AD 680 **0006-0580-030**

DEHUMIDIFIERS AD 660-680



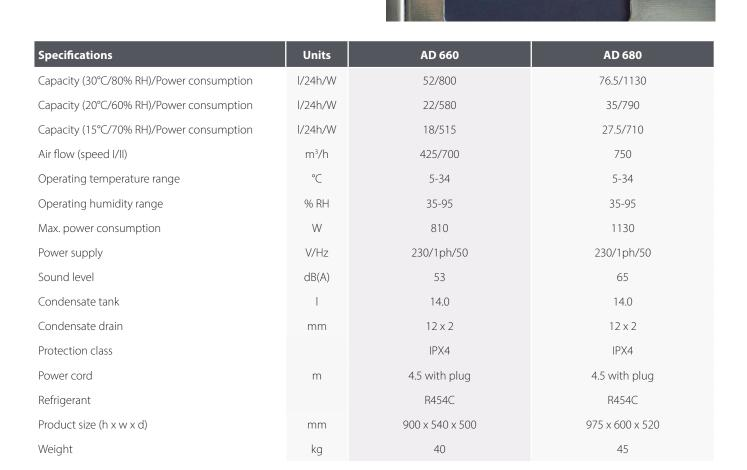
CORY

0.104 0











ASE 200-300-400



ASE 400

ASE 300

ASE 200

Ideally suited for dehumidification of large spaces with low temperatures, the portable ASE dehumidifiers are extremely compact, sturdy and light-weight adsorption dryers. Due to its high-performance at low temperatures, the easily installed ASE's will deliver fast results in drying out all kinds of construction and emergency situations, thereby minimising the risk of long-term damage caused by for instance flooding. Application examples include cellars, garages, warehouses, storage rooms, archives, production facilities, waterworks and more.

Operation elements

- On/Off-switch
- Built-in hygrostat for variable humidity control
- Operation hour and energy counter (MID approved)
- ASE 400: External hygrostat
- ASE 400: Non-resettable hour counter optional MID approved kWh meter



- Low temperature operation -10 to +35°C
- Low humidity operation down to 10% relative humidity
- Sturdy units made of stainless steel and powder coated sheet steel, supported by four rubber non-marking feet
- Ergonomically-friendly design with handles
- High-performance ECODRY G3-rotor for maximum water absorption
- The rotor unit is easy to remove for cleaning and maintenance
- Dynamic, safe and self-regulating PTC heating element
- Energy-efficient radial fan
- Air filter on the process air inlet
- Noise reduced via integrated silencer

)[

- Adsorption principle with one common fan for process and regeneration air
- ASE 200: Suitable for environments up to 200m³ and can be perfectly combined with Aerial AB- and VP-series
- ASE 300: Suitable for environments up to 300m³ and can be perfectly combined with Aerial AB- and VP-series
- ASE 400: Suitable for environments up to 450m³

Optional accessories

Regeneration air outlet Thermaflex hose 80mm ASE 200, ASE 300, ASE 400 **6000-0004**

Dry air outlet Thermaflex hose 100mm ASE 300 6000-0000

Thermaflex hose 125mm ASE 400 **6000-0012**



Dry air outlet Superflextract hose 50mm ASE 200, ASE 300 6000-0003



Spare filter
ASE 200
5107-0005
ASE 300
5107-0011
ASE 400
5107-0073



External hygrostat ASE 400



ASE 200-300-400

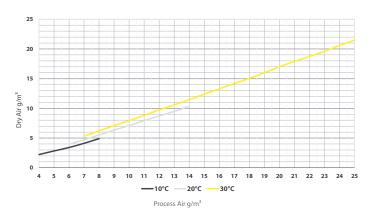








Performance data: ASE 400





Specifications	Units	ASE 200	ASE 300	ASE 400
Capacity (20°C/60% RH)	kg/24h	18.75	25.7	36
Air volume – dry air/regeneration air	m³/h	210/110	300/110	480/185
Ext. pressure – dry air/regeneration air	Pa	150/50	150/50	150/100
Operating temperature range	°C	-10 - +35	-10 - +35	-10 - +35
Operating humidity range	% RH	10-95	10-95	10-95
Nominal power consumption	W	694	1040	2200
Power supply	V/Hz	230/1ph/50	230/1ph/50	230/1ph/50
Sound level	dB(A)	48	57	60
Duct sizes:				
Air inlet	Ømm	125	125	-
Dry air outlet	Ømm	1 x 80 or 2 x 50	1 x 100 or 2 x 50	1 x 125
Regeneration air outlet	Ømm	80	80	80
Power cord	m	4.5 with plug	4.5 with plug	4.5 with plug
Protection class		IP23	IP23	IP23
Product size (h x w x d)	mm	285 x 290 x 395	370 x 335 x 430	510/395/560
Weight	kg	14	18	25



WT 230-240-250-280





WT 230, WT 240, WT 250, WT 280

Drying laundry with one or several regular clothes driers (tumble-dryers) is very energy-intensive. To save energy, laundry can be dried outside in the fresh air during the summer. But what to do in bad weather or during the winter? A laundry room equipped with a AERIAL clothes dryer constitutes a reliable, environmentally friendly alternative, be used as air dehumidifiers keeping rooms permanently dry and avoiding mould and damage to the property as well as health issues due to excessive humidity.

The unique air filter system is particularly easy to remove and can be cleaned with water or manually.







- Case made of galvanized steel; Hood made of easy to clean plastic. Service-friendly housing construction
- Space-saving wall mounting
- Hermetically sealed rotary compressor
- Energy-efficient EC-radial fan
- Maintenance-friendly refrigerant circuit with service connector
- Condenser and evaporator made of copper tubes with aluminium fins
- On-demand hot gas defrost system for optimum operation in a cool places
- Condensation principle (heat-pump technology with energy recovery)
- WT 230
 Laundry drying: approx. 7.5kgs dry laundry
 Room drying: closed rooms up to 450m³
- WT 240
 Laundry drying: approx. 10kgs dry laundry
 Room drying: closed rooms up to 500m³
- WT 250
 Laundry drying: approx. 15kgs dry laundry
 Room drying: closed rooms up to 600m³
- WT 280
 Laundry drying: approx. 20kgs dry laundry
 Room drying: closed rooms up to 900m³

Optional accessories



Spare filter (Gaze) 5107-0037



Pump kit PK-Uni 6200-0092



DEHUMIDIFIERS WT 230-240-250-280





Specifications	Units	WT 230	WT 240	WT 250	WT 280
Capacity (30°C/80% RH)/Power consumption	l/24h/W	35.5/570	36.5/570	57.1/887	79.2/1390
Capacity (27°C/60% RH)/Power consumption	l/24h/W	21.1/487	21.6/500	24.1/806	46.6/1080
Capacity (20°C/60% RH)/Power consumption	l/24h/W	14.6/420	16.8/440	23.0/677	32.2/990
Capacity (10°C/70% RH)/Power consumption	l/24h/W	6.1/368	7.2/360	13.4/564	20.3/800
Air flow	m³/h	750	830	870	920
Energy consumption per kg laundry	kWh/kg	0.29	0.25	0.27	0.30
Drying time	h:mm	4:55	5:35	5:23	5:13
Operating temperature range	°C	3-32	3-32	3-32	3-32
Operating humidity range	% RH	35-95	35-95	35-95	35-95
Power supply	V/Hz	230/1ph/50	230/1ph/50	230/1ph/50	230/1ph/50
Sound level	dB(A)	61	61	60	66
Condensate drain	mm	15 x 2	15 x 2	15 x 2	15 x 2
Power cord	m	4.5 with plug	4.5 with plug	4.5 with plug	4.5 with plug
Refrigerant		R407c	R407c	R407c	R407c
Protection class		IP12	IP12	IP12	IP12
Product size (h x w x d)	mm	809 x 640 x 345			
Weight	kg	40	40	42	43



AD 110



AD 110

The versatile solution for various dehumidification challenges. The AD 110 is compact, lightweight, robust and quiet – really powerful and highly efficient.

Fitted with a bracket for fast and simple wall mounting it's ideally suited for application in water management facilities, car storages, preservation, museums, archives, cellars, spas and domestic use.



Included

- Built-in condensate pump (pump height 3m)
- Replacement filter
- Condensate discharge hose 12 x 2mm
- Hose clip discharge hose 12 x 2/15 x 2mm
- Wall mounting as standard



- Case made of stainless steel
- Filtered air is drawn into the unit at the side, and warm dry air is vented through a diffuser at the front
- Compact and space-saving
- Wall-mounted
- Hermetically sealed piston compressor
- Energy-efficient axial fan
- Maintenance-friendly refrigerant circuit with service connector
- Condenser and evaporator made of copper tubes with aluminium fins
- On-demand hot gas defrost system
- Hygrostat for variable humidity control
- Automatic pump-out with overflow protection
- Built-in hour counter



 Suitable for yeated rooms up to 140m³ and unheated rooms up to 70m³

Optional accessories









AD 110











Specifications	Units	AD 110
Capacity (30°C/80% RH)/Power consumption	l/24h/W	15/330
Capacity (20°C/60% RH)/Power consumption	l/24h/W	8.5/236
Capacity (15°C/70% RH)/Power consumption)	l/24h/W	8/215
Air flow	m³/h	225
Operating temperature range	$^{\circ}C$	5-30
Operating humidity range	% RH	35-95
Power supply	V/Hz	230/1ph/50
Sound level	dB(A)	46
Condensate drain	mm	12 x 2
Power cord	m	3 with plug
Refrigerant		R1234yf
Protection class		IP54
Product size (h x w x d)	mm	490 × 330 × 280
Weight	kg	18.5



AERCUBE®

WE HAVE DEVELOPED THE MODULAR SYSTEM FOR BUILDING DRYING AND WATER DAMAGE RESTORATION WITH THE NEW ENERGY-EFFICIENT AERCUBE® FAMILY.

A milestone that responds to the complex and increasing demands of the water damage restoration market. Our desire for perfection is reflected in all the details that make using our systems as easy and efficient as never before.

As a result of our more than 30 years of experience we create new standards in energy efficiency, flexibility, sustainability and operation with the AERCUBE® family. Our know-how and testing opportunities at our in-house climate chamber mean that our units are demonstrably always state-of-the-art – now and in the future.

KEEP IT SIMPLE – is the principle that also applies to operating the units. The new self-explanatory eDRY® electronic system provides drying engineers with precisely the information they need to quickly and easily take the installation into use – intelligent and user-friendly. Highest levels of operational reliability have been realised by separating the units' electronic and mechanical systems.

Our units are, of course, equipped with calibrated energy meters as standard, providing complete transparency regarding the power consumption of our drying equipment.

All units in the new AERCUBE® series can be combined with and stacked on top of each other. The optional adapter plate also allows you to stack and combine all the units you already have with the

AERCUBE® system. The unit dimensions that have been optimised to match pallet dimensions and an optionally available lashing system make it possible to save storage space and to transport the units safely.

INTENTIONALLY SEPARATED

Clear separation of the electronic and mechanical systems to ensure maximum operational reliability.

ERGONOMIC HANDLING

Many different handling options for maximum comfort when lifting and carrying the units.

NO SHARP EDGES, SHOCK-RESISTANT HOUSING

Rounded corners and edges to protect people and the environment the equipment is placed in.

STACKABLE AND STABLE

All units feature accurately fitting designs to allow them to be stacked, stored and transported without the risk of tipping – and they have been optimised for transportation on pallets.

GREAT FOR THE ENVIRONMENT

All housing components may be completely recycled.

Various handling options and lightweight units permit comfortable transport by a single person.

The fact that wheels have intentionally not been used means that sensitive floor coverings are protected.

Safety locks provides rapid access to the inside of the units while guaranteeing maximum safety at the same time. The hygienic design means that the units can be easily cleaned and sanitised to remove mould, dirt, and debris – both inside and out.










AERCUBE® products and all of our dehumidifiers in rotomoulded housing are available with your logo and in your colour.

Minimum order quantity: 15 pieces







AERCUBE® SYSTEM

SIDE CHANNEL BLOWER



VP₃

The VP 3 side-channel blower offers reliability and energy-saving operation. The unit is air-cooled and operated in robust AERCUBE® housing. It's various gripping and carrying options make it easy to handle. A lashing system provides additional stability during transport and storage.





- Easy to open, clean and maintain
- Encapsulated control panel
- Ergonomically friendly manual handling features
- Can be combined with all products from the AERCUBE® series
- Fix points for AERCUBE® lashing system
- The system is designed to deliver optimum performance using 50mm hoses with alternative 38mm hose fittings optional
- Integrated cable reel with magnetic plug holder
- Auxiliary plug connection for powering other devices such as dryers and fans
- Filtered cooling air ensures reliable performance and protects the motor
- Extremely robust, shock-resistant and UV-resistant plastic housing
- 5 year warranty on rotomoulded housing

Ĭ

- Connection-ready side channel blower, anti-vibration and sound dammed built in AERCUBE®-System
- Positive and suction pressure solution for insulation and cavity drying
- Coarse filter at suction side
- Very quiet due to highly efficient sound reduction system
- Cavity drying up to 40-50m²

Optional accessories



Adaptor plate 5101-0806



Lashing strap 6009-0048



Air cooling filter 5107-0051



Superflexextract hose 50mm 6000-0003



AERCUBE® SYSTEM SIDE CHANNEL BLOWER







Control/operation

- Easy-to-use electronics with full-text display to show the device status
- Bar graph and multi-colour LED for reading the counter pressure
- Display operating hours
- On/Off-switch
- Appliance socket with fuse (max. 8A)
- 2-fold temperature control
- Safety shut down in case of overload
- Compliant energy meter
- MID energy meter

Specifications	Units	VP 3
Blower type		Side channel blower
Air flow	m³/h	150 (free blowing)
Max. pressure differential		
Vacuum	mbar	170
Pressure	mbar	190
Motor power	W	1100
Operating temperature range	°C	0-38
Sound level	dB(A)	50
Power supply	V/Hz	230/1ph/50
Protection class		IP44
Product size (h x w x d)	mm	507 x 390 x 455
Weight	kg	26.5



AERCUBE® SYSTEM

TURBINE



VP 6

The noise box VP 6 is light, versatile and powerful. The use of a brushless, variable turbine reduces the weight of the VP 6 by up to 50% compared with conventional noise boxes with lateral channel blowers. The multi-stage control of this unit provides precise power adjustment. The VP 6 reduces the amount of equipment needed as it replaces up to four different individual units.





- Easy to open, clean and maintain
- Encapsulated control panel
- Ergonomically friendly manual handling features
- Can be combined with all products from the AERCUBE® series
- Fix points for AERCUBE® lashing system
- The system is designed to deliver optimum performance using 50mm hoses with alternative 38mm hose fittings optional
- Built-in safety thermostat to protect against restrictions and over-heating
- Integrated cable reel with magnetic plug holder
- Auxiliary plug connection for powering other devices such as dryers and fans
- Integrated F7 filter to protect turbine from dust ingress
- Extremely robust, shock-resistant and UV-resistant plastic housing
- 5 year warranty on rotomoulded housing

Ĭ

- High performance brushless 4-stage turbine
- Integrated silencer to minimise noise
- 4-stage turbine allows for a tailored solution
- Designed for drying insulated constructions, voids, and cavities
- Coarse filter at suction side
- Integrated Night Mode provides quieter running in occupied spaces
- Cavity drying up to 70m²
- Light weight (15kg)

Optional accessories



Adaptor plate 5101-0806



Lashing strap 6009-0048



Air cooling filter (pocket filter F7) 5107-0058



Superflexextract hose 50mm 6000-0003



aercube® system TURBINE











Control/operation

- Easy-to-use electronics with full-text display
- Display device status and operation hours
- Bar graph and multi-colour LED to show the counter pressure
- On/Off-switch
- Appliance socket with fuse (max. 8A)
- Keylock
- Safety shut down in case of overload

Specifications	Units	VP 6
Blower type		Brushless high-performance turbine blower
Air flow (free blowing)	Speed/m²/m³/h	1/15/80 - 2/30/140 - 3/50/190 - 4/70/250
Excess pressure	mbar	270
Low pressure	mbar	220
Motor power	W	1280
Operating temperature range	°C	0-38
Power supply	V/Hz	230/1ph/50
Sound level @ 3m	dB(A)	57
Power cord	m	4.5m with plug, heavy-duty version, (H07-cable) with magnet-holder for plug
Protection class		IP44
Product size (h x w x d)	mm	507 x 390 x 455
Weight	kg	15



AERCUBE® SYSTEM

WATER SEPARATOR



VT 2

The VT 2 water separator is equipped with a high-quality dirty water pump, also used in industrial applications. With this special pump the VT 2 can be operated solely as a 'wet vacuum cleaner'. The enclosed design of the housing allows the unit to operate even when standing in 30cm of water.

Thanks to it's hygienically flawless structure, thoroughly cleaning is especially easy. Two safety quick-release catches provide easy access to the inside. A drainage screw in the unit's foot allows the residual water to be emptied fully.





- Easy to open, clean and maintain
- Encapsulated control panel
- Ergonomically friendly manual handling features
- Can be combined with all products from the AERCUBE® series
- Fix points for AERCUBE® lashing system
- Aluminium-connector for hose Ø50mm (one for blower, three for suction, two blanking caps included for closing unused ports)
- ¾" thread connector with back pressure valve for water discharge
- Integrated cable reel with magnetic plug holder
- On-board plug socket provides power for Turbine or Side-Channel Blower
- Extremely robust, shock-resistant and UV-resistant plastic housing
- 5 year warranty on rotomoulded housing



- Connection-ready water separator to efficiently remove liquid, such as water or sanitiser, from the pressurised air flow
- Insulating layer and cavity drying in the suction mode

 high-performance pump that can deal with the most challenging of conditions
- Optimal in combination with AERCUBE® devices for water damage restoration and cavity drying in suction mode
- Sealed base protects the unit from re-floods in a property, up to 30cm

Optional accessories



Adaptor plate 5101-0806



Lashing strap 6009-0048



Superflexextract hose 50mm **6000-0003**

AERCUBE® SYSTEM WATER SEPARATOR







Control/operation

- Easy-to-use electronics with full-text display to show the device status
- Display: Expressed litre capacity and time last pumping
- On/Off-switch
- Appliance socket with fuse (max. 8A)
- Residual water emptying function
- Display of the total amount of water



Specifications	Units	VT 2
Pump type		Robust sewage pump
Conveyor volume	m³/h	7
Max. conveyor height	m	5
Tank volume		20
Operating temperature range	°C	3-38
Power consumption	W	260
Power supply	V/Hz	230/1ph/50
Power cord	m	4.5m with plug, heavy-duty version, (H07-cable) with magnet-holder for plug
Protection class		IP44
Product size (h x w x d)	mm	507 x 390 x 490
Weight	kg	18



AERCUBE® SYSTEM

HEPA FILTER AND SOUND SILENCER





SD 2

HF₂

The SD 2 is both a sound absorber and an odour filter. Integrated into the connection-ready AERCUBE® housing, it minimises the noise level of the noise boxes by up to 19 dB(A). An important benefit particularly in residential buildings.

The unit may optionally be equipped with an active carbon filter to reduce the spread of unpleasant odours (e.g. standing water) – perfect for water damage restoration.

The HEPA filter system HF 2 for efficient air cleaning in ready-to-connect AERCUBE® housing is operated in conjunction with a noise box. The integrated pollution monitoring signals when the filters need to be replaced. The unit can be opened quickly and the filters easily changed thanks to two safety quick-release catches.



- Easy to open, clean and maintain
- Encapsulated control panel
- Ergonomically friendly manual handling features
- Can be combined with all products from the AERCUBE® series
- Fix points for AERCUBE® lashing system
- Aluminium-connector for hose Ø50mm each at suction and pressure side
- Two blanking caps provided for unused ports
- (Optional for SD 2) activated carbon filter to eliminate odours and VOCS
- Extremely robust, shock-resistant and UV-resistant plastic housing
- 5 year warranty on rotomoulded housing



 Minimises noise disruption for occupants, resulting in less risk of equipment being switched off

HF 2

SD₂

- H13 HEPA filtration removes mould, dust, and other contaminants, preventing cross-contamination risks
- G4 Pre-filter and H13 filter prevent any contaminants from entering the turbine
- Optimal in combination with AERCUBE devices for water damage restoration and cavity drying
- On-board indicator shows when the filter is saturated and needs to be replaced

Optional accessories



Adaptor plate SD 2/HF 2 5101-0806



Lashing strap SD 2/HF 2 **6009-0048**



Superflexextract hose 50mm SD 2/HF 2 6000-0003



G4 filter HF 2 **5107-0060**



H13 filter HF 2 5107-0059



Active carbon filter SD 2 6005-0006



AERCUBE® SYSTEM

HEPA FILTER AND SOUND SILENCER

















Specifications	Units	HF2
Inserted air filter		Each 1 pc. is included with the delivery: - Pre-filter G4 - HEPA-Filter H13 acc. EN1822 (Separation MPPS > 99.95%)
Max. air flow	m³/h	270
Control/operation		LED indicator for filter change and button for battery check
Product size (h x w x d)	mm	260 x 390 x 490
Weight	kg	6

Specifications	Units	SD 2
Max. air flow	m³/h	220
Product size (h x w x d)	mm	300 x 390 x 490
Weight	kg	6



AERCUBE® SYSTEM

CALIBRATED ENERGY METER







The calibrated energy meter CC 4-MID BOX delivers secure evidence of power consumption. It records the energy consumption of up to four units.



- MID compliant energy meter
- Tamper-proof with a standard padlock (4-digit lock)
- User-friendly fast closing clamps
- High stability even during operation
- Wide choice of grip and carry options
- Heavy-duty power cord with magnet-holder, 4.5m
- Can be stable and reliable combined and stacked with all AERCUBE products
- Extremely robust, shock-resistant and UV-resistant rotationally moulded plastic housing with easy-care surface
- 5 year warranty on all PE housing parts



- Robust construction perfect for construction and water damage applications
- Compatible with any drying solution, the CC4 ensures that insurance companies are not over-charged for electricity consumption
- Power distribution system that records the kWh usage of all connected devices using a calibrated energy counter (MID)

Specifications	Units	CC4 MID
Number of sockets		4 x built-in plug socket with cover
Fusing	А	16
Power supply	V/Hz	230/1ph/50-60
Power cord	m	4.5 with plug
Protection class		IP44
Product size (h x w x d)	mm	293 x 234 x 346
Weight	kg	4.5







AIR PURIFYING AND CIRCULATION SOLUTIONS FOR:

WATER DAMAGE RESTORATION, BUILDING INDUSTRY AND DISINFECTION

			AANAA. T
QUICK	GUIDE	AB 200	AMH 100
ТУРЕ	AIR CIRCULATOR	•	
	AIR PURIFIER		•
CASING			
0	STEEL SHEET		•
	STAINLESS STEEL OPTIC	•	
APPLICATIO	ONS		
	WATER DAMAGE RESTORATION	•	•
	BUILDING INDUSTRY & RESTORATION WORK	•	•
	WITH POLLUTANTS AND/OR MOULD CONTAMINATED AREAS		•
	BUILDING DRYING	•	•
	DISINFECTION		•



SIDE CHANNEL BLOWER

AB 200





AB 200

The AB 200 is a ready to use side- channel blower with integrated vibration suppression and sound insulation, ideally suited for water damage restoration.

Control/operation

- On/Off-switch
- Amperemeter to show the counter pressure
- Device socket, fused 8A
- MID compliant energy meter



- Case made of stainless steel
- Easy to service and maintain
- Rubber feet for installation on the floor or other flat surfaces
- Lightweight and easy to carry
- The system is designed to deliver optimum performance using 50mm hoses with alternative 38mm hose fittings optional
- Coarse filter at suction side
- Very quiet due to highly efficient sound reduction system
- Integrated cable retention

 Can be used for suction or positive pressure drying of insulated constructions

• Cavity drying up to 10-15m²

1

Optional accessories



Superflextract hose 50m 6000-0003

Specifications	Units	AB 200
Air flow	m³/h	80
Max. operating temperature range	°C	0-38
Max. pressure differential		
Vacuum	mbar	110
Pressure	mbar	130
Noise level	dB(A)	<46
Total power consumption	W	400
Power supply	V/Hz	230/1ph/50
Power cord	m	4.5 with plug
Protection class		IP23
Pressure	mbar	110/130
Product size (h \times d \times w)	mm	330 x 310 x 365
Weight	kg	19

AMH 100





The AMH 100 air purifier is a high-performance blower with a circulating performance of 1,600m³/h. The unit offers a variety of filtration solutions. It quickly and efficiently purifies the air in contaminated spaces and os ideally suited for construction and industry.

Control/operation

- On/Off-switch
- Operation hour and energy counter (MID approved)



- Case made of steel sheet, flux coated
- Service-friendly construction
- Rubber feet for installation on the floor or other flat surfaces
- Easy to carry by handle
- Powerful and energy saving radial fan
- Hose connector for hose Ø200mm at air inlet and air outlet

Different filters available:

- Pre-filter G4
- Fine dust filter F9
- HEPA-filter H13
- HEPA-filter H14
- Active carbon filter

Optional accessories



F9 Filter 5107-0050



G4 filter 5107-0048



H13 filter 5107-0049



Active carbon filter 5107-0052



H14 filter 5107-0053



Specifications	Units	AMH 100
Air flow	m³/h	1600
Operating temperature range	°C	1-34
Operating humidity range	% RH	35-95
Power consumption	W	280
Power supply	V/Hz	230/1ph/50
Noise level	dB(A)	63
Power cord	m	4.5 with plug
Protection class		IP24
Product size (h x d x w)	mm	420 x 390 x 580
Weight	kg	19



Illustration	Accessory	Description	Products	Code
	SUPERFLEXTRACT hose	The SUPERELASTIC FLEXTRACT is made of two layers of PVC with steel spring spiral and additionally equipped with an axial and radial thread reinforcement. Smooth on the inside, extremely flexible and vacuum tight, high tensile, good chemical resistance, for the most part smooth on the inside, small bend radius, UV and ozone-proof. Cadmium-free. 0 to 85°C	VP 3, VP 6, VT 2, HF 2, SD 2, ASE 200, ASE 300, AB 200	6000-0001: Ø38mm 6000-0003: Ø50mm
	PE hose	The silver-grey EEA/PE synthetic hose is suitable for transporting warm air. The hose is smooth on the inside and corrugated on the outside. Flexible, self-supporting design. Area of application -40 to +70°C.	VP 3, VP 6, VT 2, HF 2, SD 2, ASE 200, ASE 300, AB 200	6000-0002: Ø50mm
	Thermaflex hose	Extremely flexible, light and reinforced PVC hose made of PVC coated polyamide mesh. Vibration-proof and flame retardant. Reinforced with spring steel spiral, corrugated interior and exterior. The hose's hard-wearing structure makes it ideal for use in practice and remarkably durable. Area of application -30°C to +80°C.	ASE 200, ASE 300, ASE 400	6000-0004: Ø80mm 6000-0000: Ø100mm 6000-0012: Ø125mm
		Discharge of condensate 9 x 1.5mm	AD 20	5501-0014
	Drain hose	Discharge of condensate 12 x 2mm	AD 110, AD 520, AD 540, AD 560, AD 580, AD 660, AD 680, AD 750-P, AD 780-P, Pump kits	5501-0005
		Discharge of condensate 15 x 2mm	AD 40, AD 740, AD 750, WT Series	5501-0006
	PVC flex tube	Ø203mm	AMH 100	6000-0006
	Wire hose clamp - Ø38mm Hose clamp - Ø38/50mm Wire hose clamp - Ø80mm Wire hose clamp - Ø100mm	Clamp to connect hoses.		5404-0040 5404-0032 5404-0039 5404-0082
	Hose clamp		AD 110, WT Series	5404-0059
	Hose distributor T and Y	T-piece Ø38mm/Ø50mm (for PVC-FLEXTRACT with thread) Y-piece Ø50mm (for PVC-FLEXTRACT with thread) T-piece Ø40/Ø50mm (without thread for all hoses)	VP 3, VP 6, VT 2, AB 200	6001-0000: Ø38mm 6001-0001: Ø50mm 6001-0003: Ø38mm 6001-0004: Ø50mm 6001-0008: Ø40mm 6001-0002: Ø50mm



Illustration	Accessory	Description	Products	Code
	Floor connecting piece	For all hoses with 38 or 50mm inside diameter. High- quality, heat resisitant SBR quality. The L-shaped form allows hoses to be guided as necessary. Sits perfectly due to the slightly tapered form of the connecting piece. Drill hole diameter 50mm.	VP 3, VP 6, VT 2, AB 200	6002-0001: Ø38mm 6002-0002: Ø50mm
	Hose connector and PVC connecting piece	Suitable for all SUPERELASTIC FLEXTRACT hoses with left-hand thread. PVC connecting piece Ø38mm (for SUPERELASTIC Ø38mm), PVC connecting piece Ø50mm (for SUPERELASTIC Ø50mm), PVC connector Ø38mm (for SUPERELASTIC Ø38mm), PVC connector Ø50mm (for SUPERELASTIC Ø50mm), combo- PVC connecting piece (inside: Ø50mm smooth and thread for PVC hose Ø38mm).		6002-0003: Ø38mm 6002-0004: Ø50mm 6000-0005: Ø50/38mm
	Hose reductions	The hose reduction allows ASE adsorption dryers to be connected to AB sound boxes or RB side channel compressors. This makes it possible to carry out combined drying with the above mentioned AERIAL drying units. Outflow diameter 100mm on dry air outlet Connection diameter 50mm, pipe nipple		6003-0000
	Combi connector	To reduce 50mm connection to 38mm	VP 3, VP 6, VT 2, HF 2, SD 2, AB 200	6002-0005: Ø38/50mm
	Joint crossing system - FK 38/50mm Hose 6mm	For transporting dry air, with 12 valves for hose 6mm For joint crossing system FK 38/50mm		6007-0005: Ø38mm 6007-0007: Ø50mm 6007-0000: Ø6mm
	Edging joint nozzle RF	Used to carry out gentle and efficient drying along the edges of the floor. There is no need to drill any holes in the floor; the floor covering remains intact. Suitable for 38/50mm hoses		6007-0001: Ø38mm 6007-0003: Ø50mm
	Pump kit	To use a pump instead of a bucket	AD 40 AD 520 AD 540 AD 560 AD 580 AD 660 AD 680 AD 740	0006-0040-030 0006-0520-030 0006-0520-030 0006-0560-030 0006-0580-030 0006-0560-030 0006-0580-030
	PK-Uni pump kit	To use a pump for wall-mounted units	WT Series	6200-0092
	Adapter plate	To put metal units on AERCUBE units	VP 3, VP 6, VT 2, HF 2, SD 2	5101-0806



Illustration	Accessory	Description	Products	Code
*	Lashing strap	To fix AERCUBE units with a belt	AD 20, AD 40, AD 740 , VP 3, VP 6, VT 2, HF 2, SD 2	6009-0048
	Wall brackets	Attachment for wall-mounted units	AD 520 AD 540	5101-0955 5101-0954
	Mounting kit (power cord, flanges and rubber feet)		HB 229/RB 80/ RB 110	6009-0047
	Spare filter		AD 20 AD 40 AD 520 AD 540 AD 560 AD 660 AD 580 AD 680 AD 740 AD 750 AD 750P AD 750P ASE 200 ASE 300 ASE 400 AD 110	5107-0066 5107-0064 5107-0047 5107-0044 5107-0000 5107-0003 5107-0033 5107-0063 5107-0006 5107-0006 5107-0007 5107-0007 5107-0001
	Spare filter (gaze)		WT Series	5107-0037
	Air cooling filter	To protect units from dirt	VP 3 VP 6	5107-0051 5107-0058
	Active carbon filter	Removes bad odours from the processed air flow of the AERCUBE	SD 2	6005-0006
	Active carbon filter	Removes bad odours from the processed air flow	AMH 100	5107-0052



Illustration	Accessory	Description	Products	Code
	G4 filter	Pre-filter class G4	HF 2	5107-0060
	G4 filter	Pre-filter class G4	AMH 100	5107-0048
	F9 filter	Fine dust filter F9	AMH 100	5107-0050
	H13 filter	Main filter class H13	HF 2	5107-0059
	H13 filter	HEPA filter H13	AMH 100	5107-0049
	H14 filter	HEPA filter H14	AMH 100	5107-0053



NOTES			





Dantherm A/S

Marienlystvej 65 DK-7800 Skive Denmark t. +45 96 14 37 00

Dantherm Sp. z o.o.

ul. Magazynowa 5a 62-023 Gądki Poland t. +48 61 65 44 000

Dantherm AB

Fridhemsvägen 3 602 13 Norrköping Sweden t. +46 (0)11 19 30 40

AirCenter AG

Täfernstrasse 14 CH-5405 Baden Dättwil Switzerland t. +41 43 500 00 50

Dantherm Ltd.

Unit 12, Galliford Road Maldon CM9 4XD United Kingdom t. +44 (0)1621 856611

Dantherm SP S.A.

C/Calabozos 6 (Polígono Industrial) 28108 Alcobendas, Madric Spain t. +34 91 661 45 00

Dantherm LLC

Transportnaya 22/2 142800, Stupino Moscow Russia t. +7 (495) 642 444 8

Heylo GmbH

Im Finigen 9 28832 Achim Germany t. +49 4202 97550

Dantherm GmbH

Oststraße 148 22844 Norderstedt Germany t. +49 40 526 8790

Dantherm SAS

23 rue Eugène Henaff 69694 Vénissieux Cede: France t. +33 4 78 47 11 11

MCS China

Unit 2B, No. 512 Yunchuan Road Baoshang, Shanghai, 201906 China

SET Energietechnik GmbH

August-Blessing-Straße 5 Hemmingen, 71282 Germany t. +49 7150 94540

Dantherm S.p.A.

Via Gardesana 11 37010 Pastrengo (VR) Italy t. +39 045 6770533

Dantherm AS

Løkkeåsveien 26 3138 Skallestad Norway t. +47 33 35 16 00

Termigo S.L

Carrer dels Velluters, 18 46980 Paterna, Valencia Spain t. +34 961 524 866

Dealer:

pril 2021

